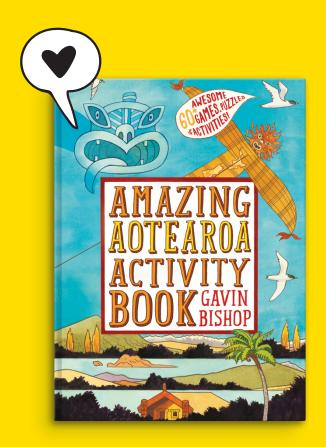


<section-header><section-header>



For even more amazing activities, check out the Amazing Aotearoa Activity Book

OUT NOW



WORDFIND WARRIOR



The tribes of Aotearoa began to fight over land.

Pā were built, and battles were fought with weapons made of wood, stone and bone. All of the words below are hiding in the wordfind (some are backwards or upside down). Use your hunting skills to find them.

1. 1. 1. 1. 1.											S. TIM			-
В	Η	Q	Y	T	S	R	М	Η	۷	Ε	Y	Ε	Ζ	Ν
Y	K	Y	K	Ε	Ε	А	Q	Q	Р	L	G	Ε	Q	W
U	Η	T	0		Ν	W	T	J	۷	T	Р	K	А	G
W	R	W	Т	D	0	Y	Н	J	А	Т	Н	K	C	U
Р	А	K		А	Η	А	W	А	F	А	А	А	В	Р
G	А	U	А	Т	J	М	S	Q	Т	В	Н	А	K	R
D	۷	J	T	U	А	Р	F	В	Η	Ε	K	D	Р	Α
F	Р	F	Ε	Т	0	А	W	А	۷	Ν	W	C	0	М
Ζ	۷	Y	А	۷	Η	F	Ι	G	Η	Т	U	Н	Х	Ε
М	Х		Η	А	S	U	D	М	Р	0	Т	D	А	R
Ν	K	0		S	R	W	C	Ν	В	D	А	Х	U	Ε
А	R	А	T	U	U	Y	Ζ	S	R		V	H	T	R
D	T	U	Р	K	Η	В	А	C	T	Ζ	C	R	T	D
Ε	۷	J	T	Η	Y	Η	М	А	М	C	S	G	L	S
U	R	N	T	U	J	Η	C	А	Y	А	U	K	W	Х


Contraction of the Contraction o


AMBUSH KOTIATE TAUA WAKA Battle Mātāika tewhatewha war Fight Mere utu Haka taiaha wahaika

LAND LOSS LABYRINTH

The Treaty of Waitangi did not prevent the British Empire taking land and sovereignty from Māori by sneaky means and force. The New Zealand Wars of the 1840s and 1860s were disastrous battles between government troops and resisting Māori tribes, fighting for their whenua and way of life.

Tītokowaru was a brilliant Hauhau leader and battle strategist. Tauranga-ika, his pā in South Taranaki, was so ingeniously designed with a maze of trenches, towers and bomb-proof shelters that it was thought unbreakable. But when British troops came to storm it, they found it empty.





FFIS AND HOOKS

In this Aotearoa-themed version of Snakes and Ladders, slide down the eels to get ahead and avoid the hooks as you race to the finish!

What you will need:

EXCLAIM

SPOTTED

AN EEL? IN TOKAY!



SHARKS NEF

0

Innin

Tn

l x dice

WHAT DID THE IAN MARINE

WHEN SHE

ITA

1 x counter for each player (you could use a button, a small toy or get creative and make your own counters out of paper or cardboard or anything else you have available)

How to play:

- To begin, each player should place their counter on the square marked START 1.
- 2. Take turns rolling the dice (youngest player goes first), moving your counter forward by the number shown on the dice.
- 3. If your counter lands on the head of an eel, slide down its back until you reach its tail.
- 4. If your counter lands on a hook, you've been caught. Pull your counter up to the top of the fishing line.
- First to reach the space marked 'FINISH' wins. 5.
- 6. Have fun and good luck!

