

## Puffin Activity Pack

Ages 6+






The world has been hearing about Greg Heffley's middle-school years for thirteen Diary of a Wimpy Kid books... and counting.

But now it's time for readers to hear from his best friend, Rowley Jefferson, in a journal of his own!

Rowley has written his own story of life in middle-school- but he's also agreed to play the role of biographer for Greg along the way.

(After all, one day Greg will be rich and famous, and everyone will need to know his life's story.)

But, it will soon become clear that Rowley is a poor choice for the job, and Greg's biography is less a future masterpièce, and more a hilarious mess.



OUT FROM 9<sup>™</sup> APRIL!

### DOODLE SEARCH


How many of Rowley's butterfly doodles can you find on both pages?

(There's one!)

### TONGUE TIED

Rowley is so excited about his new book that he's got his words all muddled up. Can you unscramble each word to figure out what he's trying to say?

LTEL ERENVOYE YUO WNOK CSUEA HTIS BKOO SI NONGA



### FRIENDLY KID QUIZ

Can you answer these TRUE or FALSE questions?

1. Rowley is Greg's best friend

TRUE OR FALSE?

2. Rowley has an older brother named Rodrick

TRUE OR FALSE?

3. Diary of an Awesome Friendly Kid is Rowley's first ever book.

TRUE OR FALSE?



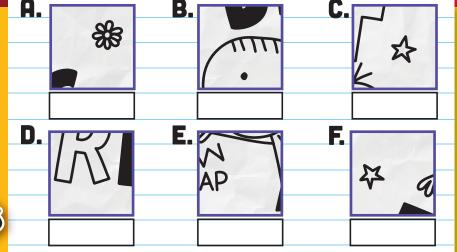
### PICTURE PERFECT

Rowley hasn't quite finished this drawing of himself with Greg. First, match the missing pieces with their space on the drawing and then fill them in to complete the picture.













## Mummy Fairy and Me

## DESIGN YOUR FAIRY CROWN

When Ella grows up she will be able to choose her fairy crown. Draw your own crown below – remember to colour it in!



# PAPER

This is a brilliant ball made of card and lots of five-sided shapes called pentagons, so Matilda's mathematical mind would be suitably impressed! It's also a rather wonderful word. Get ready to make . . . a dodecahedron ball!

DIFFICULTY RATING:

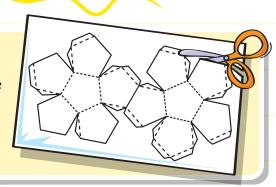


### YOU WILL NEED:

- A4 PIECE OF CARD
- · A PENCIL
- · SCISSORS
- · GLUE

### What to do:

Trace the shape opposite on to the piece of card, then cut it out.



Fold the dotted **lines** in the centre up and then open them out.



Fold the dashed lines of the grev

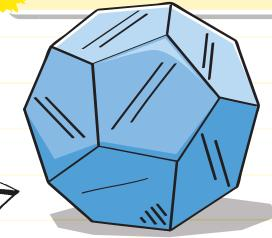
tabs over.






Place one of the centre pentagon shapes down on a table, then fold the dotted lines up and 'cup' the ball together, as shown.

Glue the tabs to secure the shape.





Hilo is a superhero! Give him a signature superhero accessory! A cape? A hat? You choose! Embellish the picture below.



## WONDER WORDS & Extraction of the contraction of the

Metropolis's newest student has already made a big impression!

How well do you know the warrior princess? Find all of the words in the letter grid

N N C В Z A S G G C G Z B Q 0 Z D E N Q X A E A G В R A X Z C G Y N E S K Z M N D W Q D H D A H D C S G D G U X V M Z 0 0 P D C M H H N Q B Z N Z N 0 E M K G Q B S R H D E M Q D

> LASSO POWERS

WARRIOR SHIELD NEWBIE FLY BELT THEMYSCI LEADER CAPE

GET YOUR CAPE ON WITH THE DC SUPER HERO GIRLS STICKER ACTIVITY BOOK



Fantastically funny and full of silly noises, this is Michael Rosen's love letter to every child's favourite treat...chocolate cake!

Create your own **scrumptious sentences** – fill in the gaps and use the word bank below to help you.

### Scrumptious sentences

Fill in the gaps in the sentences below.	
You can use the word bank at the bottom of the page to help you	J.

/01	can use the word bank at the bottom of the page to help you.
1.	had a to eat at playtime.
2.	My stomach loves chocolate cake.
3.	Careful not to tread on the floorboard outside Mum and Dad's bedroom.
4.	take the knife again and this timethe crispy icing on the top.
5.	You usually at the idea of having chocolate cake.
	WORD BANK
	creaky rumbling banana
	jump crack
	GOLDE



### DO YOU LOVE FUNNY BOOKS?

THEN BUCKLE-UP FOR GREG HEFFLEY'S FAMILY ROAD TRIP!



### **SEAGULL SPOTTING:**

HOW MANY SEAGULLS CAN YOU FIND?



### SPOT THE DIFFERENCE:

CAN YOU SPOT 3 DIFFERENCES BETWEEN THE PICTURES BELOW?











### FILL IN THE BLANKS:

 $R_-D$   $TR_P$ 

D - RY


DI\_AS\_ER




IN THE LONG HAUL, WHAT DOES GREG'S BROTHER MANNY WIN AT THE COUNTY FAIR?












### Use the widget to discover questions that will help you start a story!

- 1 Cut out your story widget, fold and unfold along all dotted lines.
- 2 Text-side facing down, fold each corner into the centre.
- **3** Turn over and fold each corner into the centre.
- 4 Fold the story widget in half so the colours are on the outside, insert your thumbs and index fingers under each corner flap and the story widget will take shape.



#### **COLOUR IN THE SQUARES**

- 1 Hold the story widget and ask the person next to you to choose a colour.
- 2 Spell the colour out loud, opening/shutting the story widget with each letter.
- **3** Select a picture.

- **4** Spell out the picture, opening/shutting the story widget with each letter.
- **5** Pick a final picture. Lift the flap and discover the question that will help you start a story!

### Doodle your own book cover!

What colours would you use? Will you draw a scene or a character? It's up to you! Think about what your book will be called. Have a look at other book covers to help inspire you.

